

WWW.MEPALITALIA.IT

## **FAST600 BACK CUT MITER SAW**

The FAST600 single head back cut miter saw is designed for fast and accurate cutting of your aluminum and PVC profiles. Angles are quickly set from 22.5° to 90° to 45° by a pneumatic actuator. Feed cylinder speeds can be changed for precision cuts of various sizes of profiles. This unit is equipped with a 600 mm blade, full guarding and pneumatic clamps are included. Guard rising is also pneumatically actuated.

## **TECHNICAL SPECIFICATIONS:**

- Single mitre saw with horizontal feed
- Pneumatic tilting of the head to 22,50°/45°/90°/135°
- Intermediate degrees can be obtained by manually setting mechanical stops
- 600 mm width blade
- 4 kW Three-phase motor.

#### **FAST500 BACK CUT MITER SAW**

The FAST500 single head back cut miter saw is designed for fast and accurate cutting of your aluminum and PVC profiles. Angles are quickly set from 22.5° to 90° to 45° by a pneumatic actuator. Feed cylinder speeds can be changed for precision cuts of various sizes of profiles. This unit is equipped with a 500 mm blade, full guarding and pneumatic clamps are included. Guard rising is also pneumatically actuated.

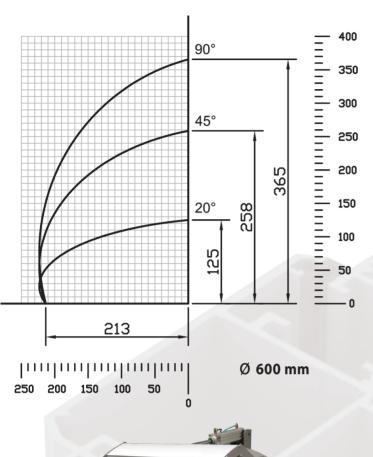
## **TECHNICAL SPECIFICATIONS:**

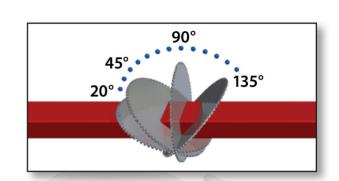
- · Single mitre saw with horizontal feed
- Pneumatic tilting of the head to 22,30°/45°/90°/135°
- Intermediate degrees can be obtained by manually setting mechanical stops
- 500 mm width blade
- 2,2 kW Three-phase motor.



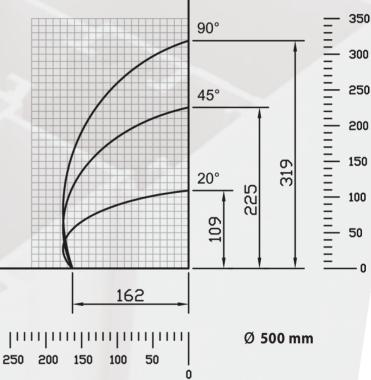


# **FAST500/600 BACK CUT SAW**









Ingombro Overall dimensions - Abmessungen - Dimensiones - Dimensões - Encombrement				Peso Weight - Gewicht - Poids
	L	w	н	
500	1400	960	1650	Kg. 520
600	1550	960	1650	Kg. 670

